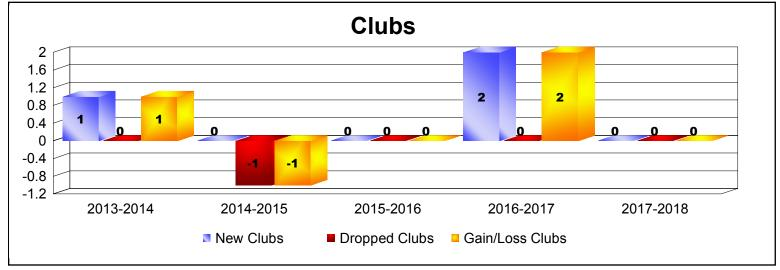
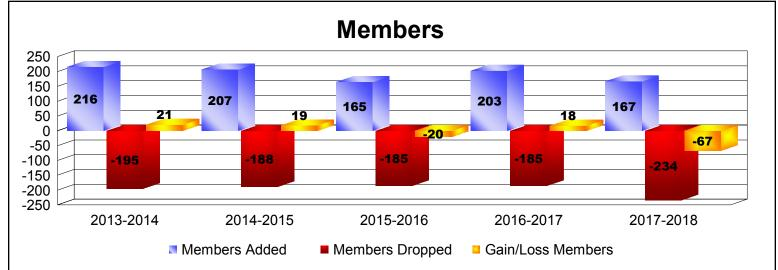
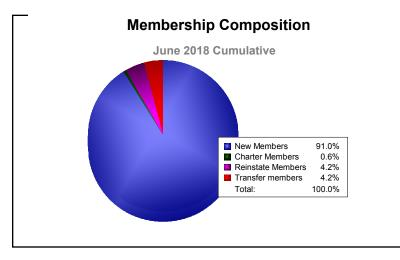
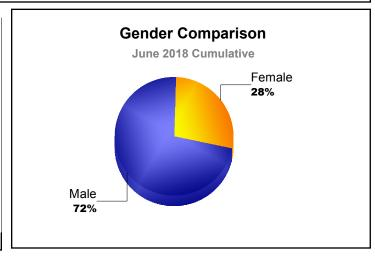
District 201C2 As of June 2018 Cumulative

Year	New Clubs	Dropped Clubs	Gain/ Loss Clubs	New Members	Charter Members	Reinstate Members	Transfer Members	Total Member Added	Total Members Dropped	Gain/ Loss Members
2013-2014	1	0	1	173	24	4	15	216	-195	21
2014-2015	0	-1	-1	184	0	2	21	207	-188	19
2015-2016	0	0	0	148	1	3	13	165	-185	-20
2016-2017	2	0	2	120	65	3	15	203	-185	18
2017-2018	0	0	0	152	1	7	7	167	-234	-67
Average	1	0	0	155	18	4	14	192	-197	-6









MBR0065 Page 1 of 1 8/27/2018 9:22:55AM